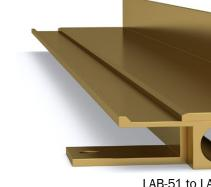
Latham Ultimate Series Brass Expansion Joint Cover

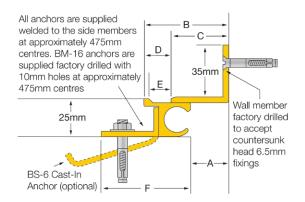
LAB

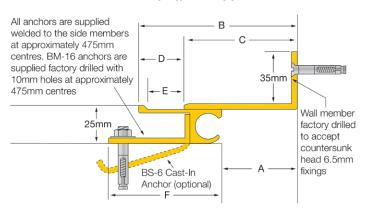


LAB-25 to LAB-50



LAB-51 to LAB-150





| Brass Code smooth deck | A | В | С | D | E | F | Movement | Total Available Movement | Overall Depth | Cover Plate Thickness |
|---------------------------|-----|-----|-----|----|----|----|----------|-----------------------------|------------------|--------------------------|
| LAB-25 | 25 | 56 | 38 | 18 | 12 | 60 | +/-12mm | 24mm | 25mm | 3mm |
| LAB-50 | 50 | 82 | 64 | 18 | 12 | 60 | +/-12mm | 24mm | 25mm | 3mm |
| LAB-51 | 50 | 105 | 75 | 30 | 25 | 75 | +/-25mm | 50mm | 25mm | 3mm |
| LAB-75 | 75 | 130 | 100 | 30 | 25 | 75 | +/-25mm | 50mm | 25mm | 3mm |
| LAB-100 | 100 | 155 | 125 | 30 | 25 | 75 | +/-25mm | 50mm | 25mm | 5mm |
| LAB-150 | 150 | 205 | 175 | 30 | 25 | 75 | +/-25mm | 50mm | 25mm | 5mm |





FEATURES

- Solid brass floor-to-wall expansion joint cover.
- Robust system suited to pedestrian applications.
- 25mm depth below floor finish.
- Installed in a preformed recess or cast-in.

MATERIALS

- Brass 380 mill finish alloy.
- Supplied in 4000mm lengths.

FIXINGS

 Supplied with BM-16 Block-Out Anchors welded to the side members at ~475mm centres with pre-drilled holes for 10mm fasteners.

- On request: BS-6 Cast-In Anchors can be supplied for cast-in applications.
- Wall member pre-drilled at ~475mm centres to accept countersunk head 6.5mm fixings.

FURTHER TECHNICAL SPECIFICATIONS

- Website Link PDF and DWG Details
- Product Information
- Joint Specifications
- Fire Rated Systems
- Full Product Catalogue
- Architectural Specifications
- Warranty









e sales@latham-australia.com

p +612 9879 7888

